# FAIRFIELD POLICE

## Monthly Report – July 2018



Chief Gary MacNamara

Fairfield Police Department

www.fpdct.com

This page intentionally left blank.

#### Section 1: Bureau / Division Reports

- Patrol Division
- Support Services Bureau
- Special Services Bureau

#### **Section 2: Statistical Activity Summary**

#### **Overall Activity**

Calls for Service - Total

**Alarm Response Summary** 

Calls for Service - Detailed

#### **Motor Vehicle Activity**

**Motor Vehicle Accidents** 

Motor Vehicle Enforcement - Action

Motor Vehicle Enforcement - Violation Type

**Parking Ticket Summary** 

#### **Criminal Activity**

Criminal Incidents by Patrol

Criminal Activity by Month

Criminal Arrests by Month

#### **Section 1: Bureau / Division Reports**

#### **Letters of Recognition**

A letter was received thanking Officer Greenfield for his response to an emergency medical call.

A note of thanks was received from the family of retired Fairfield Police Sergeant Joe D'Addario thanking members of our department for their assistance during his memorial service, funeral procession and other details.

Chief Perez of the Bridgeport Police Department sent a letter of thanks to the Fairfield Police Department for our assistance during the Barnum Parade/ Fireworks and Puerto Rican Day Parade.

A letter of thanks was received commending Officer Renaldi for his assiatnce when the family was stranded without a ride home.

#### **Noteworthy Police Work**

Lieutenant Bloch recongized Sergeant Kline for his observation of suspicious behavior that resulted in the identification of two suspects responsible for shoplifting approximately \$2,000 of merchandise from local stores.

Lieutenant Bloch recognized the following officers for their response to a domestic violence incident that resulted in a severe stabbing. Sergant Riendeau, Sergant Zdru, Officer Kaesmann, Officer DeAngelis, Officer Zerella, Officer Salato, Officer Chamberlain, Officer Ricco and Officer Procaccini, Telecommunicator Mulligan and Telecommunicator DiJoseph.

Lieutenant Bloch recognized the following officers for their work in locating and apprehending several suspects in connection with car break-ins. Sergeant Riendeau, Officer Gorton, Officer Matejek, Officer Kaesmann, Officer DeAngelis, Officer Renaldi and Officer Krushinski.

Lieutenant Greene recongized the following officers for their work in locating and apprehending a suspect that fled from a traffic stop. Sergeant Irizarry, Detective Caruso, Officer Colwell, Sergeant Riendeau and Officer Wells.

Sergeant Irizarry recognized Officer Colwell and Officer Salato for their investigation that resulted in the arrest of a subject on numerous felony financial crimes and arrest warrants.

## **New Officers**



**Phillip Galaske** 



Jenna Racz



Felicia Salgado

## Retirement



**Captain Joshua Zabin** 

Captain Joshua Zabin retired after 32 years of service with the Fairfield Police Department.

## **Support Services Bureau**

#### **Training**

Several officers were sent to the following classes:

- EMS Instructor Training
- SRO Training
- Stress Management for Officers
- Basic SRO Training
- Motorcycle Crash Investigation
- Countering Violent Extremism

#### **Animal Control**

Complaints: 118

Wildlife related complaints: **48** Animals tested for rabies: **6** 

Wildlife testing positive for rabies: 1

Animal bites: **5** Enforcement:

Written warnings: 12

Infractions: **7**Misdemeanors: **2** 

Animal Control will be continuing directed enforcement at town beaches and open space areas as staffing permits.

#### **Special Services Division**

#### **Traffic Safety Unit**

Traffic Stops: **469**Infractions: **293** 

Misdemeanor Summons: 12 Accidents Investigated: 48 Child Seats Installed: 11

#### 3 New Traffic Unit Officers assigned to the traffic unit:

Officer Bill Demotses

• Officer Kevin Well

Officer Jeff Wikman

#### **Traffic Crash Investigations**

Total Accidents Investigated: **62** Total Accidents with Injuries: 4

Search Warrants: 2
Arrest Warrants: 2

Misdemeanor Summons Issued: 0

Infractions Issued: 11

#### **Marine Unit**

	APR	May	JUN	JUL	AUG	SEPT	OCT
Complaints	0	11	15	30			
Boats Towed	0	0	1	3			
Written Warnings	0	0	0	0			
Arrests	0	0	0	0			
Safety Inspections	0	5	25	1			
Total Calls For Service	0	16	40	31			
Hours Underway	10	40	65	150			
Community Events	0	2	2	2			
Location Checks	0	0	0	4			
Fatalities	0	0	0	0			

#### **Other Activities**

- Fairfield Fireworks
- Emergency Drill Training -Davita Black Rock Dialysis
- AAA Driving Improvement Class
- Edmund Hedge Retirement Luncheon
- Webinar Protecting Your Schools From Active Shooter
- Traffic Division assisted Bridgeport PD with the Puerto Rican Day Parade

- Sgt. Paris, Officer Letsch, Officer Medvegy Certified as motorcycle accident reconstruction
- Assisted Easton Police with serious motor vehicle crash investigation

#### **Traffic Enforcement Targeted Areas**

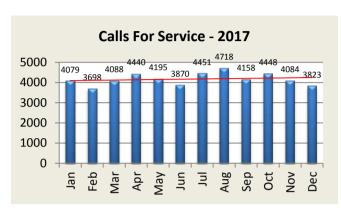
S Benson Rd / Riverside Dr Edgewood Rd / Edgewood Pl Hulls Farm Rd / Sturges Hwy Jennings Rd / High St Holland Hill Rd / New England Brookside Dr / Pansy Rd Kings Hwy E / Frank St 3280 Congress St Hulls Hwy / Ivy La Rowland Rd / Paulding St Round Hill Rd / College Park Dr

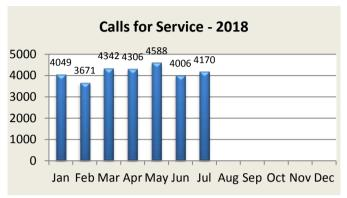
## **Section 3: Statistical Activity Summary**

## **TOTAL CALLS FOR SERVICE**

Calls for Service	Jan	Feb	Mar	Apr	May	Jun	Jul	Aug	Sep	Oct	Nov	Dec	YTD
2017	4079	3698	4088	4440	4195	3870	4451	4718	4158	4448	4084	3823	50,052
2018	4049	3671	4342	4306	4588	4006	4170						29,132

Note: Includes miscellaneous calls that may not be listed under the call analysis section

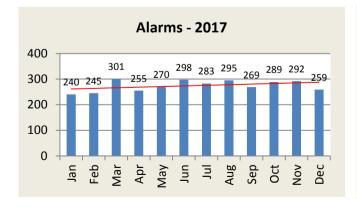


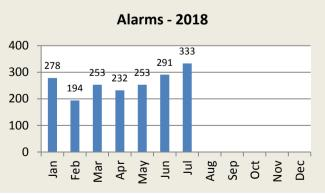


#### **ALARM RESPONSE SUMMARY**

Total Alarms	Jan	Feb	Mar	Apr	May	Jun	Jul	Aug	Sep	Oct	Nov	Dec	YTD
2017	240	245	301	255	270	298	283	295	269	289	292	259	3,296
2018	278	194	253	232	253	291	333						1,834

False Alarms	Jan	Feb	Mar	Apr	May	Jun	Jul	Aug	Sep	Oct	Nov	Dec	YTD
2017	221	230	284	240	254	280	268	275	259	271	280	258	3,120
2018	274	191	251	232	253	291	325						1,817



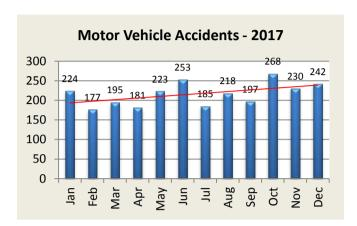


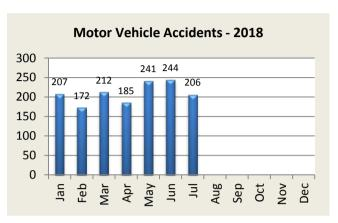
## **Calls For Service - Detailed Summary**

Calls for Service - Type	Jan	Feb	Mar	Apr	May	Jun	Jul	Aug	Sep	Oct	Nov	Dec	YTD
911 Hang Up	7	9	8	7	7	9	17	710-6	000		1101	200	64
Abandoned Vehicles	5	5	8	8	8	10	8						52
Alarms	278	194	253	232	253	291	333						1834
Animal Complaints	77	82	91	74	108	135	147						714
Assaults	0	1	4	1	0	3	4						13
Assistance	191	148	182	141	173	175	163						1173
Bank Escorts	19	18	19	24	23	21	20						144
Bomb Threats	0	0	0	0	1	0	0						1
Breach of Peace	68	45	42	54	71	49	55						384
Burglary	1	11	10	3	6	2	6						39
BusinessChecks	1169	1221	1256	1200	1258	996	850						7950
Cancelled Alarms	61	46	67	50	72	54	62						412
Community Events	47	38	36	30	57	30	39						277
Door Open	3	2	3	2	4	9	2						25
Drowning	0	0	0	0	0	0	0						0
EMS	419	309	333	344	405	372	364						2546
Funeral Escorts	21	12	19	26	22	15	10						125
Harassment	11	16	18	13	13	23	21						115
Intoxicated Subjects	2	8	3	3	5	5	7						33
Investigations	187	196	171	178	209	216	216						1373
Larceny	17	25	21	27	34	37	35						196
MVA	207	172	212	185	241	244	206						1467
Medical Alarms	1	1	3	1	1	1	0						8
Psychiatric calls	1	3	1	3	2	3	5						18
Missing Persons	5	4	1	0	1	4	2						17
Narcotic Violations	10	7	6	11	5	8	11						58
Noise Complaints	17	11	19	33	60	30	23						193
Parking Complaints	36	31	26	42	48	58	59						300
Pistol Permit Apps	17	12	18	13	16	10	8						94
Reckless Driver	26	21	23	29	39	36	43						217
Recovered Property	10	11	8	14	13	13	24						93
Road Hazard	33	38	279	33	40	35	56						514
Robbery	1	2	3	2	0	1	0						9
Sex Violation	0	0	0	0	0	0	0						0
Shoplifter	21	15	25	21	13	21	23						139
Stolen Vehicles	4	3	5	3	4	5	5						29
Suicide	0	0	1	0	0	0	0						1
Suicide Attempts/Threats	9	2	2	7	1	0	13						34
SuspiciousActivity	63	67	86	66	75	67	53						477
Theft from MV	26	12	18	10	17	24	20						127
Trespasser	6	6	7	13	7	6	10						55
Vandalism	5	13	3	11	10	7	12						61

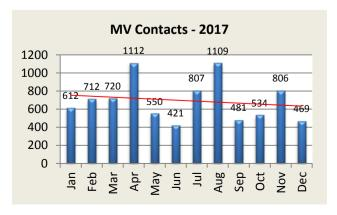
#### **MOTOR VEHICLE ACTIVITY**

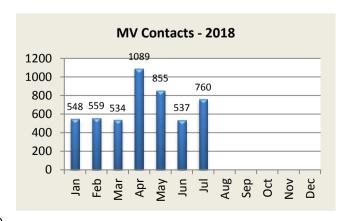
<b>MV Accidents</b>	Jan	Feb	Mar	Apr	May	Jun	Jul	Aug	Sep	Oct	Nov	Dec	YTD
2017	224	177	195	181	223	253	185	218	197	268	230	242	2,593
2018	207	172	212	185	241	244	206						1,467





MV Enforcement	Jan	Feb	Mar	Apr	May	Jun	Jul	Aug	Sep	Oct	Nov	Dec	YTD
Warnings - 2017	357	360	330	368	281	207	405	286	238	234	251	175	3,492
2018	235	254	213	256	`260	225	359						1,542
Infractions - 2017	190	288	311	663	219	173	333	760	184	267	511	257	4,156
2018	258	230	277	749	535	262	337						2,648
Misdemeanor - 2017	39	36	54	52	42	23	51	41	37	14	29	21	439
2018	31	43	25	55	39	31	45						269
				-						_	_	_	
Custodial - 2017	8	11	6	18	5	8	13	14	4	6	8	8	109
2018	12	19	12	11	3	11	7						75
				-				-					-
DUI Arrests - 2017	6	2	11	6	4	9	7	7	4	9	11	8	84
2018	6	7	11	13	8	5	3						53
								-		-	-	-	
MV Contacts - 2017	612	712	720	1112	550	421	807	1109	481	534	806	469	8,333
2018	548	559	534	1089	855	537	760		•				4,882





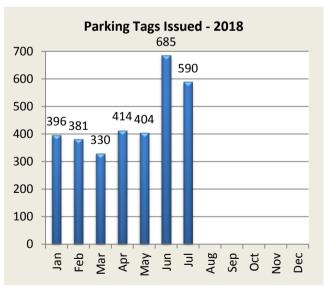
MV Enforcement: Type	Jan	Feb	Mar	Apr	May	Jun	Jul	Aug	Sep	Oct	Nov	Dec	YTD
Speeding Violations	125	139	194	200	137	112	220						1127
Seatbelt Violations	1	4	2	89	135	46	3						280
Registration Violations	49	60	43	64	70	48	59						393
License Violations	18	21	18	42	31	19	29						178
Distracted Driving	12	11	5	370	137	30	34						599
Suspended Licence	24	33	15	49	27	21	26						195
Traffic Light Violation	30	28	25	25	21	14	13						156

The above incidents are a overview of common violations. These statistics are not the only motor vehicle enforcement actions taken. The above show top 6 violations for the month.

#### **PARKING TICKET SUMMARY**

Total Issued	Jan	Feb	Mar	Apr	May	Jun	Jul	Aug	Sep	Oct	Nov	Dec	YTD
2017	281	320	448	461	436	564	639	441	499	404	450	361	5304
2018	396	381	330	414	404	685	590						3200

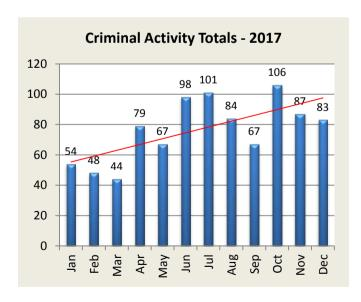


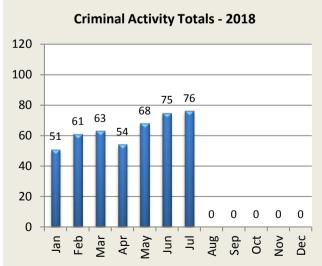


## **CRIMINAL INCIDENTS**

<b>Criminal Incidents: Patrol</b>	R2	R3	R4	R5	B2	В3	B4	B5
Larceny	5	4	6	3	11	7	7	6
Vandalism	1	1	2	0	1	4	2	1
MV Theft / Attempt	1	0	0	0	0	3	1	0
Burglary / Attempt	3	0	0	1	0	1	1	0
Assault	2	0	0	0	0	1	0	1
Robbery	0	0	0	0	0	0	0	0

Criminal Activity: Month	Jan	Feb	Mar	Apr	May	Jun	Jul	Aug	Sep	Oct	Nov	Dec	YTD
Larceny - 2017	32	27	26	35	38	65	60	51	39	67	49	50	539
2018	40	31	35	34	48	55	49						292
Vandalism - 2017	6	8	10	19	12	11	15	13	10	15	15	10	144
2018	5	13	6	11	10	7	12						64
	-					-				-	-		
MV Theft / Attempt -2017	5	8	3	9	3	3	14	10	4	18	5	10	92
2018	4	3	5	3	4	5	5						29
Burglary / Attempt - 2017	9	4	3	9	8	15	10	9	7	5	11	8	98
2018	1	11	10	3	6	2	6						39
<b>Assault</b> - 2017	1	1	2	7	4	3	2	1	4	1	7	5	38
2018	0	1	4	1	0	3	4						13
Robbery - 2017	1	0	0	0	2	1	0	0	3	0	0	0	7
2018	1	2	3	2	0	3	0						11
	•					•				•	•		
<b>Totals</b> - 2017	54	48	44	79	67	98	101	84	67	106	87	83	918
2018	51	61	63	54	68	75	76	0	0	0	0	0	448





<b>Criminal Arrests by Month</b>	Jan	Feb	Mar	Apr	May	Jun	Jul	Aug	Sep	Oct	Nov	Dec	YTD
<b>Larceny</b> - 2017	30	18	29	25	39	19	35	20	32	33	16	20	316
2018	22	16	29	27	22	22	18						156
Vandalism - 2017	0	0	0	5	1	0	1	2	5	1	1	1	17
2018	2	2	2	1	2	0	1						10
MV Theft / Attempt -2017	0	0	0	0	0	0	0	1	0	0	0	1	2
2018	1	1	1	2	1	1	3						10
Burglary / Attempt - 2017	4	1	1	4	1	9	5	3	4	16	1	3	52
2018	1	1	5	6	2	0	9						24
Assault - 2017	2	3	1	5	9	4	3	1	0	2	5	4	39
2018	3	5	3	0	5	4	10						30
		-	-	-			-	•	-		-	-	
Robbery - 2017	6	0	0	0	1	1	0	0	2	0	0	0	10
2018	0	0	1	2	1	0	0						4
								•					
Total - 2017	42	21	31	39	51	33	44	27	43	52	23	29	435
2018	29	25	41	38	33	27	41						234

